EuroLite Steel Doors & Windows

ET68-FN-0 ET68 EXTERIOR FIXED WINDOW NARROW

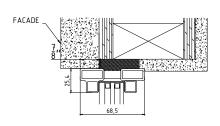
Locking: TBD Operation: Hinges:

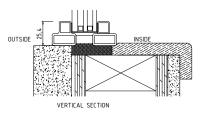
Dual/Triple pane Krypton Gas Filled Overall Thickness: Integral Noise Control Included Low E Options Available Fully Tempered Spacer, Black Factory Installed Wet Glazing w Steel Stop 1/2" and 1" Muntins Available – FDL

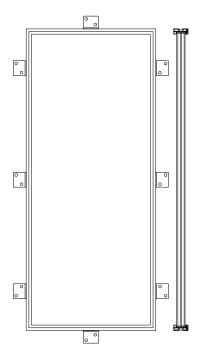
Climate Proofing: Integral Thermal Break Dual Pressure Seals Dual Vane Seals

Frame: Depth: 68 mm Attachment: Mounting Lug Finish: Thermally Bonded Zinc Galvanized 2 Coats Epoxy Primer 3 Coats Acrylic Lacquer

3 Coats Clear Polyurethane

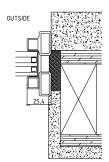








* MUNTINS ARE OPTIONAL



HORIZONTAL SECTION